



2024 SUMMER ADVENTURE PASSPORT

Rockingham Free Public Library 65 Westminster St | Bellows Falls, VT 802.463.4270 | rockinghamlibrary.org youthservices@rockinghamlibrary.org

WELCOME TO YOUR SUMMER OF ADVENTURE!

THIS SUMMER, ADVENTURE BEGINS AT YOUR LIBRARY!
THE PASSPORT YOU HOLD IN YOUR HANDS IS YOUR GUIDE FOR
OUR 2024 SUMMER READING PROGRAM!

First, fill out your Passport ID on the next page - that way we can get it back to you if it gets lost. On the next pages of your passport, you'll find a schedule of events, a reading trackers, and activities for each week of Summer Reading.

As you track your reading, stop by the library to get stamps when you hit reading milestones on your tracker. Each stamp will earn you a ticket for a chance to win prizes at our Wrap-Up Party on Friday, August 14th at 5pm followed by Raptor Road Trip with VINS.

THE LAST DAY TO EARN STAMPS IS WEDNESDAY, AUGUST 8TH.

All of our Summer of Adventure Readers are invited to join us at the Wrap-Up Party. Raffle drawings will begin at 5pm and we'll have a book for every reader.

WE CAN'T WAIT FOR A
SUMMER OF ADVENTURE
WITH YOU!



Learn About Smokey Bear Read the Story of Smokey on smokeybear.com to learn his history. Draw a picture of Smokey and include one of his safety tips. Find out what kind of bear Smokey is and when and where he was born. Research some of Smokey's favorite foods (based on what kind of bear he is) Make as many words as you can using just the letters in "Only You Can Prevent Wildfires." Campfire Safety Nature Adventure Visit a park, forest, or nature center and go on a hike. Name 2 or more of Smokey's wildfire rules from smokeybear.com. Write a poem about campfire safety. Go camping with your family. Choose a color and go outside. See how many things you can find that Tell a friend or family member about campfire safety. Write a song about campfire safety. Observe five different kinds of leaves from outside and draw them. Make a campfire safety rule poster to take with you when you go Find out the state bird, flower, and insect for your state. Career Exploration Tree Exploration Find out the name of your state tree. Check out a book from the library on a natural resource career. Check out a field guide to trees from your library and see how many trees Explore different natural resource careers at you can identify in your neighborhood. Read a Fire Career Card (grades 4+) or a Natural Inquirer Reader Identify three things that come from trees. (grades K-3) at naturalinguirer.org Learn the word for "tree" in three different languages. Draw a picture of yourself in an environmental career. ☐ Visit an arboretum. such as a forester. ranger, or biologist Interview a park or forest ranger. Wildfire Science Make a Difference Read a *Natural Inquirer* article on fire at naturalinquirer.org. Plant native flowers that attract pollinators. Replace a disposable item in your home with a reusable one. Design a coloring book at smokeybear.com. Hang your laundry outdoors instead of using a dryer. List the three parts of a the fire triangle. Talk to a friend about a book you read during this challenge. Download the app Smokey's Scouts and learn about how to prevent fires with Volunteer for two hours in your community. a fun matching game. Complete at least one activity in the National Park Service's Junior Fire Ranger Activity Book





Smokey Bear Reading Challenge



Help Smokey celebrate his 80th birthday by learning how to prevent wildfires and help the environment. Read 3 books and earn 4 badges to complete the challenge and earn your prize! Start by taking Smokey's Pledge. Badges are earned by completing at least one activity in each section. Get a stamp for each badge you complete.



Take the Smokey Bear Pledge

1		pledge to:
	(Your Name)	
	Never play with matches, lighters, or fire. Always have an adult present when having an outdoor fire. Never leave a fire unattended. Always have water and a shovel to put out the campfire. Always camp in a designated site and use a metal fire ring for the campfire. Always make sure the campfire is completely out before leaving it - remember use the Drown, Stir, Drown, and Feel method.	to
J. J	Log Your Books Here! Read 3 or more books on wildfire prevention or the environment. You can choose books from Smokey's Reading list (available at smokeybear.com) or pick your own. 1	
	5	9,5



Rockingham Free Public Library Summer Reading Program

Name		
Age		
Favorite Color ₋		
Favorite Place t	o Travel	
	Draw a picture of yourself here!	>
This summer	l want to	

If found please return to the Rockingham Free Public Library





Smokey Bear Reading Challenge



Join Smokey in learning about wildfires and the environment. Read books, take action, and have fun! And remember: only you can prevent wildfires.

January 1 through November 28, 2024.



Read books about wildfire and the environment, take action, receive prizes, and help Smokey!

Thank you to SCIBRARY!
for helping to develop this program

Challenge is geared for

are welcome.

ages 4 to 10, but all ages

The USDA is an equal opportunity provider, employer, and lender.

WEEK 7

THIS WEEK'S ADVENTURE MYSTERIES & PUZZLES

This week's events:

LUNCH every weekday from 11:15am-12pm

Monday August 12, 4pm: Lego Club

Tuesday, August 13, 10:30am: Preschool Storytime Wednesday, August 14, 1:30pm & 4pm: Roblox Club

Wednesday, August 14, 5pm - Raptor Road Trip with VINS / Summer Reading Wrap-Up Party

Thursday, August 15, 10:30am: Musical Infant/Toddler storytime Friday August 16, 10:30am-12pm: Playgroup

SUGGESTED ACTIVITIES

Create an I-Spy Bin!

What you'll need:

- shredded paper, dry rice, or dry beans
- small toys/figurines (2 of each)
- Plastic bin or bowl
- toy magnifying glass

Directions:

- 1. Add the shredded paper to the bin
- 2. Hide one of each toy or figurine in the paper
- 3. Put the second one of each toy or figurine next to the bin, so your child knows what to look for!
- 4. Give them the magnifying glass and start searching! Tip: If you don't have duplicates of the items, you can take pictures of each so children know what to look for. If they are reading independently, write a description!

Write Secret Messages!

What you'll need:

- baking soda
- waterQ-tip
- paintbrush
- paper
- grape juice

Directions:

- 1. Mix equal parts of baking soda and water in a bowl
- 2. Dip the Q-Tip in the mixture and write a message (or draw a picture) on the paper
- 3. All the paper to dry completely!
- 4. Reveal the secret message with grape juice! Dip the paintbrush into a small amount of juice and paint over the paper to reveal the message.

Tip: You can also use lemon juice

DIY Detective Game!

What you'll need:

- teddy bear
- paper
- crayons/markers
- 3+ players

Directions:

- 1. 1 child will hide the teddy bear and then write down 3 clues for the others. If they can't write yet, draw pictures
- 2. Hide each clue so that they progressively reveal the location like a scavenger hunt
- 3. Take turns!

SCHEDULE OF EVENTS

JULY

SUMMER READING PROGRAM EVENTS

Tuesday, July 2, 5pm - Southern VT Natural History Museum Whooo's That? Identifying Backyard Wildlife (LIVE ANIMALS!) Meet our live animal educators and learn what to look for when they (or their cousins) show up your back yard. Field marks, field guides and how to narrow down your search are all highlighted in this engaging live animal presentation.

Monday, July 22, 5pm **Safe Mushroom Foraging** (TEEN + ADULT - *Limited spots available, pre-registration is required*) Learn how to recognize different mushroomsorage safely.

Saturday, July 20, 1pm – Vermont Armored Combat (ALL AGES) - Knights in armor,

sword fighting, excitement! A demonstration followed by some hands-on learning.



AT THE LIBRARY

Youth age 18 and younger can have lunch for free at the Library this summer. Stop by on weekdays and pick up a packed lunch at the Library!

There is no registration or sign-up required.

Lunch will be served from 11:15am - 12pm weekdays

During the summer reading program.

Contact the Library for more info or go to farmtoschoolcafe.org

This is a USDA program.
USDA is an equal opportunity provider.

WEEKLY PROGRAMS

Mondays 4pm: Lego Club

Tuesdays 10:30am: Preschool Storytime

Wednesdays 1:30pm & 4pm: Roblox Club There are a limited number of devices available. If your youth needs a device, pre-registration is required.

Thursdays 10:30: Musical Infant / Toddler Storytime

Fridays 10:30am-12pm: Playgroup

SCHEDULE OF EVENTS

AUGUST SUMMER READING PROGRAM EVENTS

Tuesday, August 6, 5pm - **Tie-Dye and Ice Cream Social** Bring a white cotton t-shirt to this colorful and sweet family tie-dying event. We'll have the dyes, materials, and know how. You bring the t-shirt and the creativity! And while your tie-dyes are soaking, enjoy some cool summer treats. *This program will take place outside, weather permitting*.

Wednesday, August 14, 5pm - End of Summer Wrap-Up Party & Raptor Road Trip with the Vermont Institute of Natural Science (VINS) If you had wings like a hawk, where would you fly? Birds of prey are found all over the world, in all kinds of environments—so why don't we follow them! Join us on an imagined journey across the United States, and encounter some resident raptors in their ecosystems. We'll learn about the habitat needs of each species, as well as their range and behavior in the wild. Who knows whoooo we'll encounter?



Whooo's That?

Identifying Backyard

Wildlife

Southern Vermont

Natural History Museum



Vermont Armored Combat

WEEKLY PROGRAMS

Mondays 4pm: Lego Club

Tuesdays 10:30am: Preschool Storytime

Wednesdays 1:30pm & 4pm:
Roblox Club There are a limited number of

Roblox Club There are a limited number of devices available. If your youth needs a device, pre-registration is required.

Thursdays 10:30:

Musical Infant / Toddler Storytime

Fridays 10:30am-12pm: Playgroup

WEEK 6

THIS WEEK'S ADVENTURE CLOSE TO HOME

This week's events:

LUNCH every weekday from 11:15am-12pm

Monday August 5, 4pm: Lego Club

Tuesday, August 6, 10:30am: Preschool Storytime Wednesday, August 7, 1:30pm & 4pm: Roblox Club

Thursday, August 8, 10:30am: Musical Infant/Toddler storytime

Thursday, August 8, 5pm: Family Dinner Friday August 9, 10:30am-12pm: Playgroup

SUGGESTED ACTIVITIES

TRAVEL TO A NEW PLACE IN ROCKINGHAM!

Have you visited.....

- Riverfront Park (start at Frank Adams Grist Mill, 20 Mill Street, Bellows Falls)
- Rockingham Meeting House (11 Meeting House Rd, Bellows Falls)
- Bellows Falls Fish Ladder (17 Bridget St, Bellows Falls)
- Walk the Rock 5 different trails, get the map at rockinghamvt.org/walktherock
- Rockingham Recreation Center (10 Playground Rd, Bellows Falls)
- Oak Hill Cemetery (off of Pleasant St, Bellows Falls)
- Minards Pond (Bellows Falls)
- High School Forest and Bald Hill Trails (232 Covered Bridge Road, Westminster)



See the back cover to find out how you can play Bellows Falls in Time!

WEEK 5

THIS WEEK'S ADVENTURE IN THE DARK

This week's events:

LUNCH every weekday from 11:15am-12pm

Monday July 29, 4pm: Lego Club

Tuesday, July 30, 10:30am: Preschool Storytime Wednesday, July 31, 1:30pm & 4pm: Roblox Club

Thursday, August 1, 10:30am: Musical Infant/Toddler storytime

Friday August 2, 10:30am-12pm: Playgroup

Friday, August 2, 6pm (at Main St Arts in Saxtons River): Outburst Arts (Teen)

MARK YOUR CALENDARS FOR THESE METEOR SHOWERS!

Delta Aquariids, July 29-30

A weaker meteor shower, the Delta Aquariids typically peak in late July. This meteor showers gets its name from the constellation Aquarius, which the meteors appear to emanate from. Meteors may be seen lower in the southern skies.

Capricornids, July 30-31

Another weaker meteor shower, with approximately 5 meteors per hour. Often, you will see bright fireballs during its active period!

Perseids, August 11-12

One of the best meteor showers to observe, with over 50 meteors per hours at its peak! This shower is call the Perseids as the meteors appear to emanate from the constellation Perseus.

More information on these and other meteor showers:

MAKE MARSHMALLOW CONSTELLATIONS


What you'll need:

- marshmallows
- toothpicks
- pictures of constellations

Directions to make the Big Dipper (pictured):

- 1. Gather 7 toothpicks and 7 marshmallows
- Create a square with 4 marshmallows and 4 toothpicks
- 3. Insert a 5th toothpick into the upper left corner of the upper left marshmallow; attach another marshmallow to the other
- 4. Insert the 6th toothpick at an angle; attach a marshmallow to the other end
- 5. Insert the final toothpick at a stronger angle; attach a marshmallow to the other end





Full Summer Schedule Coming Soon!






Full Summer Schedule Coming Soon!

Request the Biblio Bike!If you would like to request a Biblio Bike stop for your children age 12 and younger, contact the Library!

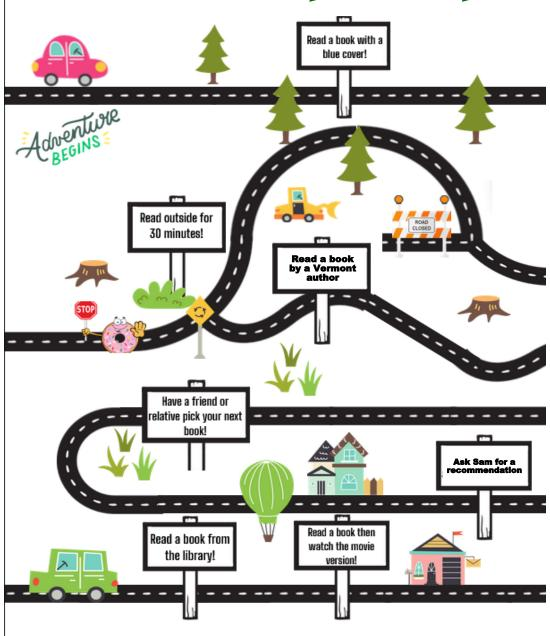
802.463.4270 youthservices@rockinghamlibrary.org

Along with the books, the Biblio Bike also offers programs like storytime, craft projects, and hands-on STEAM activities.

Let us bring the Library to you!



TRACK YOU



EXTRA TICKETS CHALLENGE!

There are challenges along the road - color in each one you complete to earn an extra raffle ticket!

WEEK 4

THIS WEEK'S ADVENTURE IMAGINATION

This week's events:

LUNCH every weekday from 11:15am-12pm

Monday July 22, 4pm: Lego Club

Tuesday, July 23, 10:30am: Preschool Storytime Wednesday, July 24, 1:30pm & 4pm: Roblox Club

Thursday, July 25, 10:30am: Musical Infant/Toddler storytime

Friday July 26, 10:30am-12pm: Playgroup

SUGGESTED ACTIVITIES

MAKE A FAIRY GARDEN!

What you'll need:

- moss
- small stones
- miniature furniture
- shallow dish

Directions:

- Find a shallow dish or plate a plant saucer, plastic plate, frisbee, etc
- 2. Create the base of your fairy garden with moss, small stones, twigs, bark, etc
- 3. Add details such as a miniature house, mushrooms, or plants



Scan this code for more inspo:



Create puppets for your favorite stories!

Example story: Goldilocks and the Three Bears

What you'll need:

- 4 wood spoons
- markers or paint
- yarn
- a copy of Goldilocks and the Three Bears



Directions:

- 1. Find a set of wooden spoons
- Decorate each spoons as Goldilocks, Papa Bear, Mama Bear. Use markers or paint, googly eyes, and yarn for hair! You could even glue small doll clothes or felt pieces to make outfits
- 3. Read the story together, then retell it using the puppets!

Scan this code for more inspo:



WEEK 3

THIS WEEK'S ADVENTURE NATURE

This week's events:

LUNCH every weekday from 11:15am-12pm

Monday July 15, 4pm: Lego Club

Tuesday, July 16, 10:30am: Preschool Storytime Wednesday, July 17, 1:30pm & 4pm: Roblox Club

Thursday, July 18, 10:30am: Musical Infant/Toddler storytime

Friday July 19, 10:30am-12pm: Playgroup

Saturday, July 20, 1pm - Vermont Armored Combat

SUGGESTED ACTIVITIES

How many of Vermont's native birds can you find in your yard from the list below? Visit the Library on Tuesday, July 2 at 5pm for live animals during "Whoo's there?" with the Southern Vermont Natural History Museum and Wednesday, August 14th at 5:30pm for Raptor Road Trip with VINS!

Scan the QR code next to each bird to hear its song!

Hermit Thrush (Vermont's State Bird)



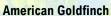




















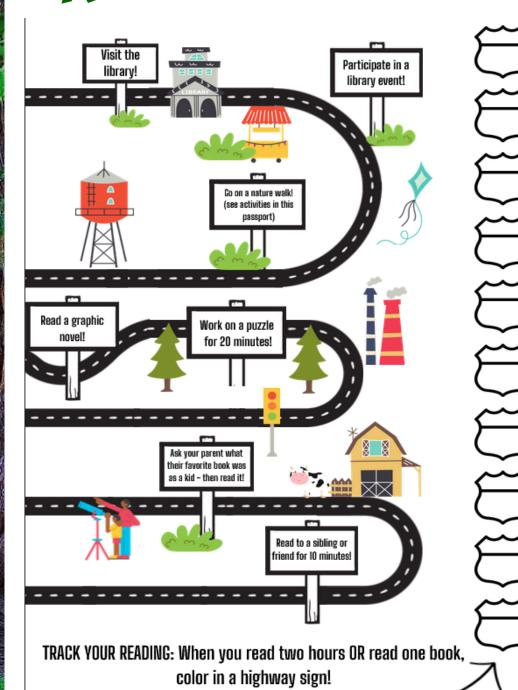


Ruby-Throated Hummingbird





R READING



WEEK /

THIS WEEK'S ADVENTURE DINOSAURS

This week's events:

LUNCH every weekday from 11:15am-12pm

Monday July 1, 4pm: Lego Club

Tuesday, July 2, 10:30am: Preschool Storytime

Tuesday, July 2, 5pm - Southern Vermont Natural History Museum presents: Whooo's That? (With Live Animals!)

Wednesday, July 3, 1:30pm & 4pm: Roblox Club Thursday, July 4: Library Closed for the holiday Friday July 5, 10:30am-12pm: Playgroup

Friday, July 5, 6pm (at Main St Arts in Saxtons River): Outburst Arts (Teen)

SUGGESTED ACTIVITIES

MAKE FOSSILS!

- What you'll need:1 cup salt
- 2 cups flour
- 1 cup water
- food coloring
- plastic dinosaurs

Directions:

- 1. Mix flour, salt, and water to form a dough. Add brown food coloring to make it a light brown color (optional)
- 2. Form the dough into small balls and flatten out. Press the dinosaurs gently into the dough to form an impression of the dinosaurs
- 3. Place the fossiles on a baking sheet lined with parchment paper and let them dry out for several days in the open, or bake at 200 for 2 hours
- 4. Once hardened, paint the imprints to see the detail

MAKE FIZZY DINOSAUR EGGS!

What you'll need:

- baking soda
- food coloring
- water
- droppers
- white vinegar
- plastic eggs
- plastic dinosaurs 4.

Directions:

- Add 3 cups of baking soda to a large bowl. Add a few drops of food coloring and mix well (if you're using your hands, we recommend gloves)
- Add about 1/4 cup of water; the mixture should for a paste when ready. If needed, add a little bit more water
- 3. Fill 1/2 of a plastic egg with the mixture. If you don't have any plastic eggs, you can also form a ball using your hands
- 4. Insert a dinosaur, the fill the other of the egg with the mixture.

 Close the two halves together to encase the dinosaur completely
- 5. Remove from the eggs and place on a baking sheet lined with parchment paper. Freeze for at least one hour.
- 6. When ready, place eggs in a shallow dish. use a dropper to add vinegar slowly until the dinosaur "hatches"!

WEEK 2

THIS WEEK'S ADVENTURE TRAVEL

This week's events:

LUNCH every weekday from 11:15am-12pm

Monday July 8, 4pm: Lego Club

Tuesday, July 9, 10:30am: Preschool Storytime Wednesday, July 10, 1:30pm & 4pm: Roblox Club

Thursday, July 11, 10:30am: Musical Infant/Toddler storytime

Friday July 12, 10:30am-12pm: Playgroup

SUGGESTED ACTIVITIES

What kind of adventure could you have in each of these places?

Write some ideas here, the create a short story or drawing for each place!







